

# **SPECIFICATION**

Part No. : **AP.17F.07.0064A** 

Product Name : 17mm Two Stage GPS/GALILEO Active

Patch Antenna Module

Features : 22.2mm\*23.8mm\*7.8mm


64mm 1.13 IPEX MHFI

Wide Voltage Input 1.8V to 5.5V

28dB LNA

Tested in Free space

**RoHS Compliant** 





#### 1. Introduction

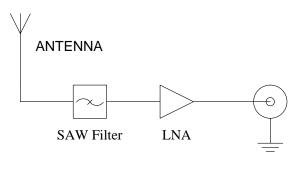
The AP.17F is a two stage 17mm active patch antenna that has been designed specifically for embedded (inside device) integration with GPS/GALILEO receiver modules.

The AP.17F combines a 17\*17\*4mm advanced low profile ceramic patch antenna with a one stage LNA and a front-end SAW filter with ultra thin coaxial cable. It comes with it's own integrated ground-plane. The front end SAW filter reduces the risks where there is a cellular transmitter nearby of interference from out of band frequencies which can cause LNA burn-out, saturation, or radiated spurious emissions.

The antenna can work on a wide input voltage from 1.8V to 5.5V with best in class power consumption figures.

If further tuning and optimization specific to a customer device is required Taoglas offers a custom tuned and optimized part service. Contact <a href="mailto:sales@taoglas.com">sales@taoglas.com</a> for more information.

Cables and connectors can be customized according to request.



I-PEX +cable



# 2. Specifications

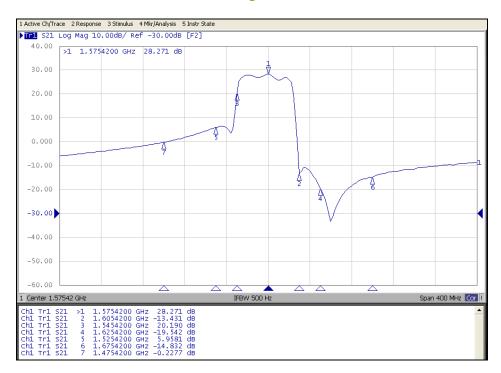
	ELECT	RICAL			
Input Voltage	Min:1.8V Typ.: 3.0V Max: 5.5V				
Frequency Range	1575.42MHz +/- 1.023 MHz				
Gain	-1.5dBic Typ. @zenith				
Polarization	RHCP				
Axial ratio	Max 3.0dB@zenith				
Frequency Range	1575.42MHz +/- 1.023 MHz				
Gain (With LNA)	At 9	At 3.0\	/ 22.5 ± / 29.5 ± / 32.5 ±	3dBic	
Output Impedance	50Ω				
LNA					
Frequency	1575.42 ± 1.023MHz				
Outer Band Attenuation		F0=1575 F0±30MHz F0±50MHz F0±100MHz	6dB mir 20dB mi	n.	
Output Impedance	50Ω				
Output VSWR	2.0 Max				
Pout at 1dB Gain	Typ5dBm				
Compression point	Min9dBm				
LNA Gain, Power Consumption and Noise Figure					
Voltage	LNA Gain (Typ)	Power Const	·	Noise Figure Typ	
Min. 1.8V	21dB	3.3mA		2.7dB	
		7.5mA		2.5dB	
Typ. 3.0V	28dB	7.5m	A	2.500	



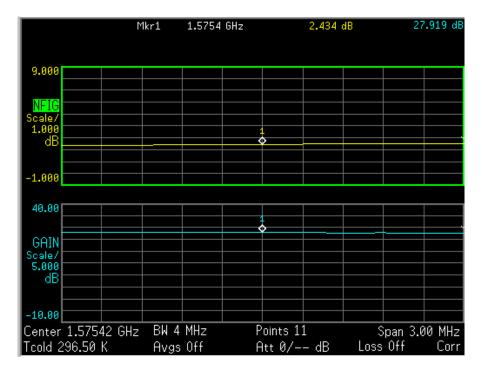
MECHANICAL			
RF Cable	Ø1.13 RF Coaxial Cable L=64mm±1.5mm		
RF Connector	I-PEX(MHF) - U.FL Comp.		
Dimensions	22.2mm*23.8mm*7.8mm		
ENVIRONMENTAL			
Operation Temperature	-40°C to + 85°C		
Storage Temperature	-40°C to + 85°C		
Relative Humidity	40% to 95%		



### 2.1. LNA Gain and Out Band Rejection @3.0V



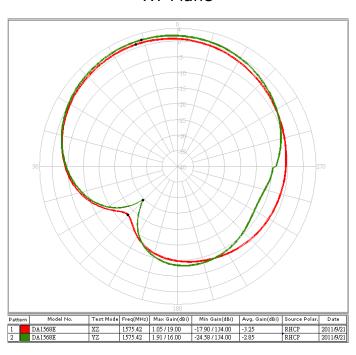
#### 2.2. LNA Noise Figure @3.0V



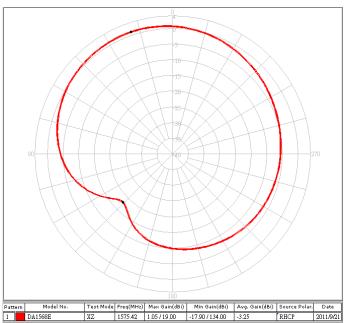


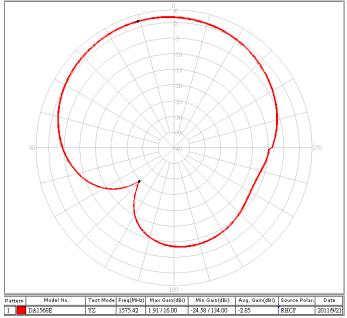
### 3. Radiation Patterns

XY Plane



XZ Plane YZ Plane



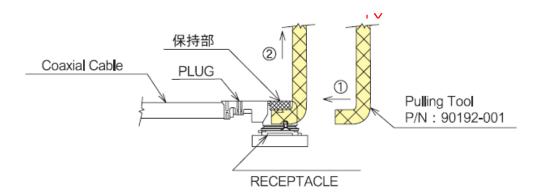




### 4. Plugs Usage Precautions

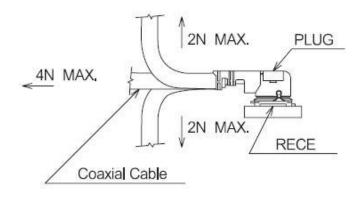
#### 4.1. Mating / Unmating

- (1) To disconnect connectors, insert the end portion of I-PEX under the connector flanges and pull off vertically, in the direction of the connector mating axis.
- (2) To mate the connectors, the mating axes of both connectors must be aligned and the connectors can be mated. The "click" will confirm fully mated connection. Do not attempt to insert on an extreme angle.



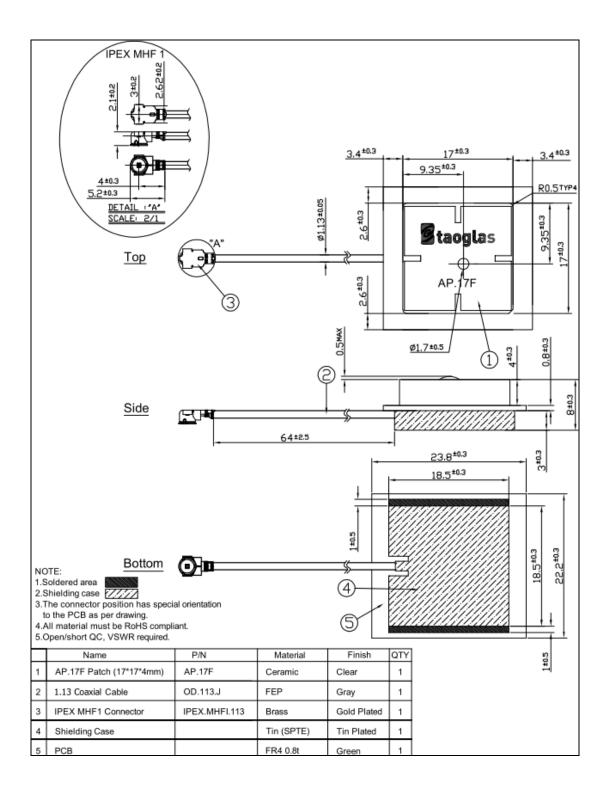
#### 4.2. Pull forces on the cable after connectors are mated

After the connectors are mated, do not apply a load to the cable in excess of the values indicated in the diagram below.





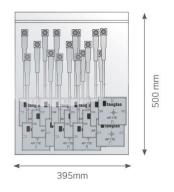
# 5. Mechanical Drawing (Unit: mm)



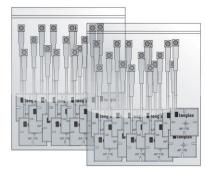


# 6. Packaging

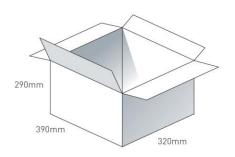
60 pc AP.17E.07.0064A in Vacuum Bag Dimensions - 500\*395mm Weight - 650Kg



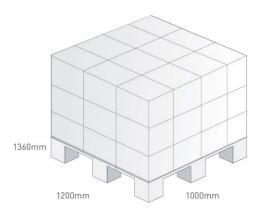
Batch of 2, 120pc AP.17E.07.0064A in Vacuum Bags Dimensions - 500\*395mm Weight - 1.3Kg



10 Vacuum Bags 600 pcs in one carton Carton Dimensions - 390\*320\*290mm Weight - 6.3Kg



Pallet Dimensions 1200\*1000\*1360mm 36 Cartons per Pallet 9 Cartons per layer 4 Layers





Taoglas makes no warranties based on the accuracy or completeness of the contents of this document and reserves the right to make changes to specifications and product descriptions at any time without notice. Taoglas reserves all rights to this document and the information contained herein.

Reproduction, use or disclosure to third parties without express permission is strictly prohibited.

Copyright © Taoglas Ltd.