

SPECIFICATION

Part No. : **DBP.2450.X.A.30**

Description : Dielectric Band Pass Filter for 2450MHz

Bandwidth 100MHz

Features : Center Frequency 2450MHz

Supports ISM 2450MHz

Low Insertion Loss

High Ultimate Attenuation

Dims: 7.2*6.3*3mm







1. Introduction

Taoglas are utilizing their deep understanding of the RF component design and manufacturing process to provide high-quality, small-form-factor, cost-effective and easy to implement RF filters. The Taoglas Filters Division will feature a range of off-the-shelf filters for a variety of applications, including filters for emerging license free bands used for IoT and for GPS L1/L2 and L1/L5 applications. We can also work with customers to develop bespoke filter solutions.

Taoglas dielectric filters are designed to be used in wireless transmitters or receivers. These filters are designed to protect the LNA from noisy out of band emissions originated from nearby transmitters that can overdrive, or even damage your LNA. Overdriving the LNA results in non-linear distortion which negatively impacts the sensitivity of your receiver.

By selecting the proper Taoglas filter you can eliminate unnecessary out of band noise while maintaining minimal in-band insertion loss. The filter is manufactured as a single ceramic block [monoblock] which provides high reliability, low insertion loss and high attenuation in a simple compact SMD package.

The DBP.2450.X.A.30 is a standard Taoglas product but can be customized for specific customer needs. For more information please contact your regional sales office.



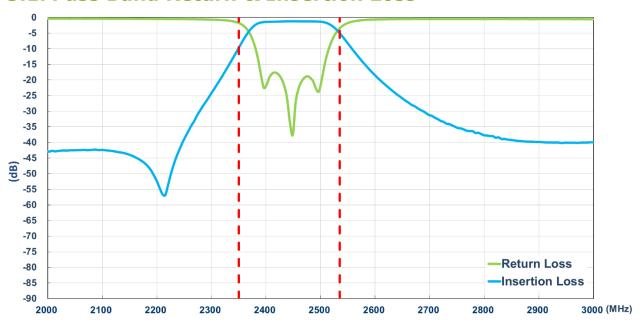
2. Specification

| ELECTRICAL | | | | |
|----------------------------------|-------------------------------|--|--|--|
| Centre Frequency (Fo) | 2450MHz | | | |
| 3dB Bandwidth | 100MHz | | | |
| Insertion Loss | 2.0 dB max | | | |
| Return Loss | < -10 dB | | | |
| Attenuation | > 40.0 dB @ 0 ~ 2000MHz | | | |
| | > 30.0 dB @ 2000MHz ~ 2200MHz | | | |
| | > 25.0 dB @ 2700MHz ~ 2900MHz | | | |
| | > 15.0 dB @ 2900MHz ~ 5000MHz | | | |
| In/Out Impedance | 50 Ω | | | |
| Power Dissipation | 1.0 W min. | | | |
| MECHANICAL | | | | |
| Dimension | 7.2*6.3*3mm (L*W*H) | | | |
| Material | Ceramic | | | |
| Finish | Ag plated | | | |
| ENVIRONMENTAL | | | | |
| Operating Temperature | -40°C to 85°C | | | |
| Storage Temperature | -40°C to 85°C | | | |
| Moisture Sensitivity Level (MSL) | 3 (168 Hours) | | | |

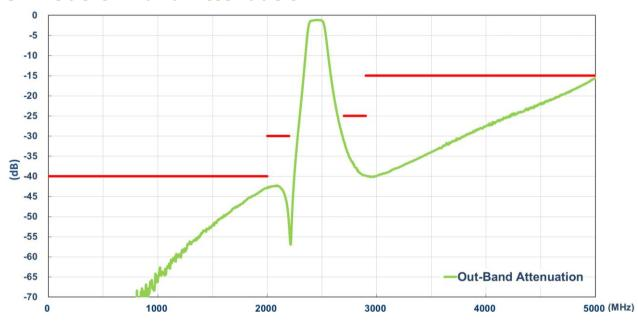


3. Characteristics Curve

3.1. Pass Band Return & Insertion Loss



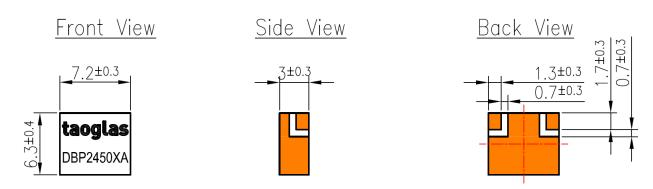
3.2. Out-Of-Band Attenuation





4. Mechanical Drawings (Unit: mm)

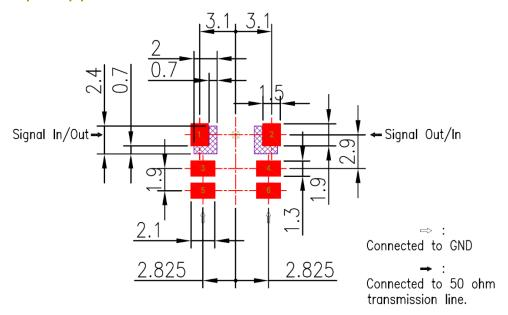
4.1. Antenna Drawing



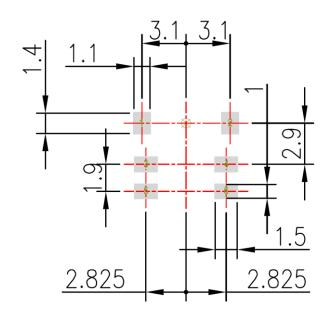


4.2. Recommended PCB Layout

4.2.1. Top Copper



4.2.2. Top Solder Paste



NOTE:

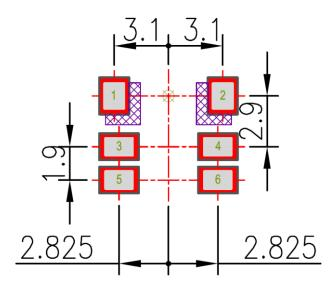
- 1. Ag Plated area
- 2. Solder Mask area
- 3. Copper area
- 4. Paste area
- 5. Copper Keepout Area



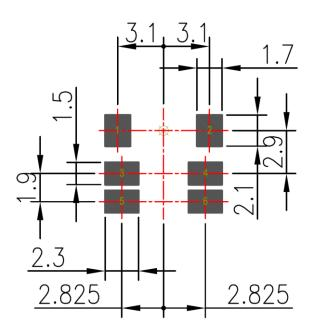
- 6. Any vias in pads should be either filled or tented to prevent solder from wicking away from the pad during reflow.
- 7. The dimension tolerances should follow standard PCB manufacturing guidelines



4.2.3. Top Solder Mask



4.2.4. Composite Diagram



NOTE:

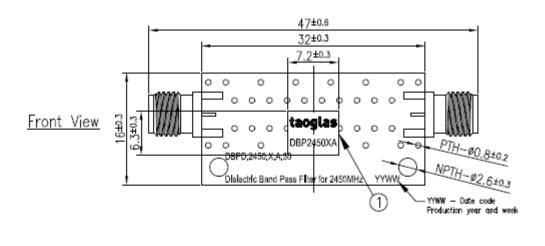
- 1. Ag Plated area
- 2. Solder Mask area
- 3. Copper area
- 4. Paste area
- 5. Copper Keepout Area

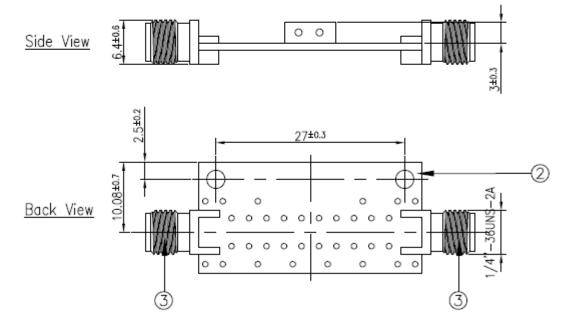


- 6. Any vias in pads should be either filled or tented to prevent solder from wicking away from the pad during reflow.
- 7. The dimension tolerances should follow standard PCB manufacturing guidelines



4.3. Evaluation Board





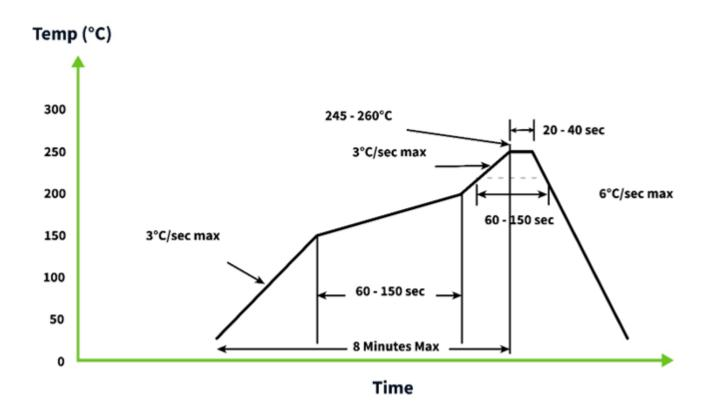
NOTE: 1.All material must be RoHS compliant.

| | Name | Material | Finish | QTY |
|---|-----------|----------------|-----------|-----|
| 1 | Filter | Ceramic | Clear | 1 |
| 2 | PCB | Composite 1.0t | Black | 1 |
| 3 | SMA(F) ST | Brass | Au Plated | 2 |



5. Recommended Reflow Soldering Profile

The DBP.2450.X.A.30 can be assembled by following the recommended soldering temperatures are as follows:

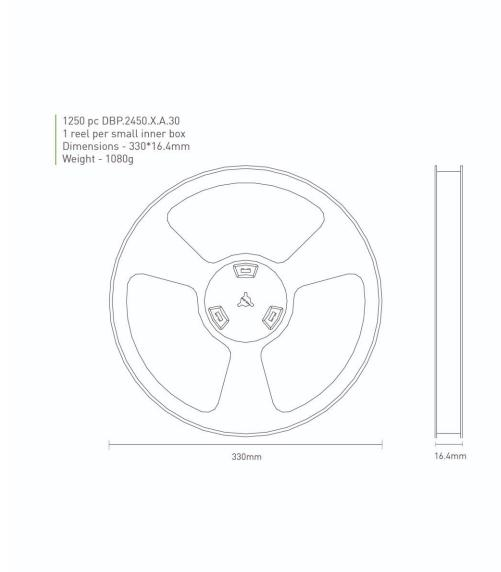


^{*}Temperatures listed within a tolerance of +/- 10º C

Smaller components are typically mounted on the first pass, however, we do advise mounting the DBP.2450.X.A.30 when placing larger components on the board during subsequent reflows.

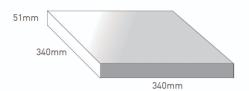


6. Packaging

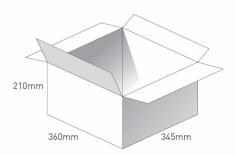




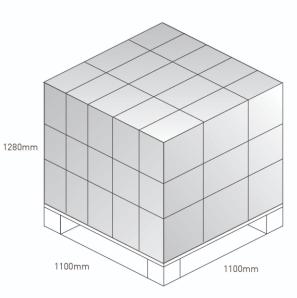
2500 pc DBP.2450.X.A.30 2 reel in small inner box Dimensions - 340*340*51 Weight - 2.28Kg



4 inner boxes / 10000 pcs in one carton Carton Dimensions - 210*345*360mm Weight -9.6Kg



Pallet Dimensions 1100*1100*1280mm 24 Cartons per Pallet 6 Cartons per layer 4 Layers





Taoglas makes no warranties based on the accuracy or completeness of the contents of this document and reserves the right to make changes to specifications and product descriptions at any time without notice. Taoglas reserves all rights to this document and the information contained herein.

Reproduction, use or disclosure to third parties without express permission is strictly prohibited.

Copyright © Taoglas Ltd.