

SPECIFICATION

FXP.810 2.4/4.9-6GHz Dual-band Antenna

Part No.	:	FXP.810.09.0100C
Product Name	:	FXP.810 Freedom WIFI 2.4/4.9-6GHz Series PIFA Antenna
Feature	:	Very High Efficiency Ground-plane Independent MMCX(M)RA Connector 1.37mm Diameter Micro Cable - 100 mm 31mm*31mm*0.1 mm RoHS Compliant





1. Introduction

The FXP810 has a peak gain of 1.5dBi at 2.4GHz and efficiencies of 60-70%, increasing to 5dBi and 80-90% along bands 4.9GHz to 6GHz.

At 31*31*0.1mm in size this antenna is uniquely valuable for small tag type mobile devices in that it can slip between the battery and the main PCB ground of small devices to get increased performance from the ground coupling effect. Only the top 6.5mm radiating element needs to protrude out from the side of the main board, allowing such devices to have the highest possible performance at smallest possible dimensions, it accomplishes this because it does not need clearance or footprint space on the device board itself that all on-board chip, loop and patch antennas need.

Many module manufacturers specify peak gain limits for any antennas that are to be connected to that module. Those peak gain limits are based on free-space conditions. In practice, the peak gain of an antenna tested in free-space can degrade by at least 1 or 2dBi when put inside a device. So ideally you should go for a slightly higher peak gain antenna than mentioned on the module specification to compensate for this effect, giving you better performance.

Upon testing of any of our antennas with your device and a selection of appropriate layout, integration technique, or cable, Taoglas can make sure any of our antennas' peak gain will be below the peak gain limits. Taoglas can then issue a specification and/or report for the selected antenna in your device that will clearly show it complying with the peak gain limits, so you can be assured you are meeting regulatory requirements for that module.

For example, a module manufacturer may state that the antenna must have less than 2dBi peak gain, but you don't need to select an embedded antenna that has a peak gain of less than 2dBi in free-space. This will give you a less optimized solution. It is better to go for a slightly higher free-space peak gain of 3dBi or more if available. Once that antenna gets integrated into your device, performance will degrade below this 2dBi peak gain due to the effects of GND plane, surrounding components, and device



housing. If you want to be absolutely sure, contact Taoglas and we will test. Choosing a Taoglas antenna with a higher peak gain than what is specified by the module manufacturer and enlisting our help will ensure you are getting the best performance possible without exceeding the peak gain limits.



2. Specification

ELECTRICAL				
Frequency	2.4 ~ 2.5GHz,	4.9 ~ 5.8GHz		
Peak Gain (free space)	1.5dBi	5.1dBi		
Peak Gain (on plastic*)	2.4dBi	5.0dBi		
Average Gain (free space)	-2.6dBi	-1.1dBi		
Average Gain (on plastic)	-1.2dBi	-0.8dBI		
Efficiency (free space)	56%	78%		
Efficiency (on plastic)	76%	84%		
VSWR	≦1.7 : 1			
Impedance	50 Ohms			
Polarization	Linear			
Radiation Pattern	Omni			
Input Power	2W max.			
MECHANICAL				
Dimensions	31mm*31mm*0.1mm			
Antenna Body Material	Polymer			
Cable	Gray 100mm 1.37 co-axial			
Connector	MMCX(M)RA			
ENVIRONMENTAL				
Temperature Range	-40°C to 85°C			
Humidity	Non-condensing 65°C 95% RH			
* On ABS Plastic Amm				

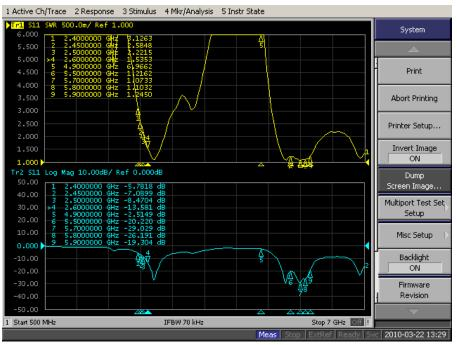
* On ABS Plastic 4mm



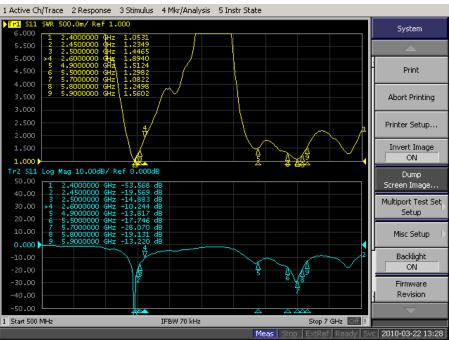
3. Electrical Property

3.1 S11 Measurement

Free Space:

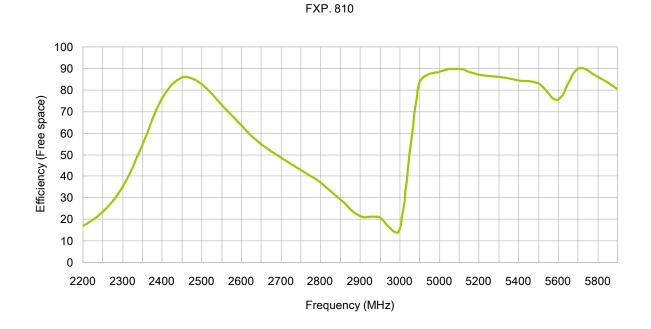


Plastic 1.5mm:



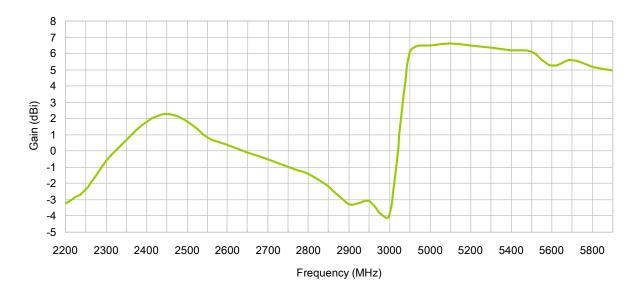


3.2 Efficiency




3.3 Gain

FXP. 810

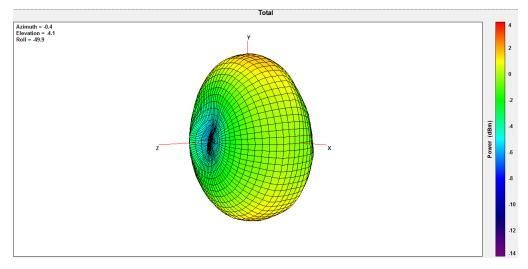




3.4 Radiation Pattern

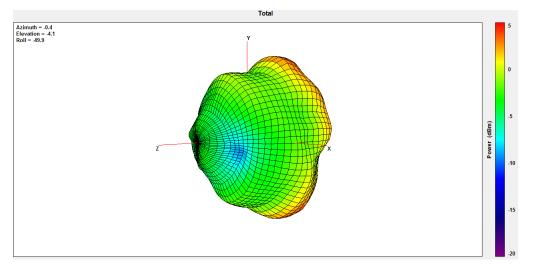


2450 MHz Pattern

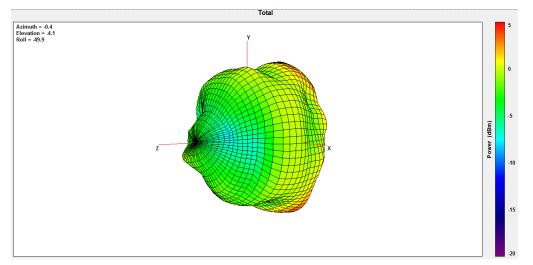




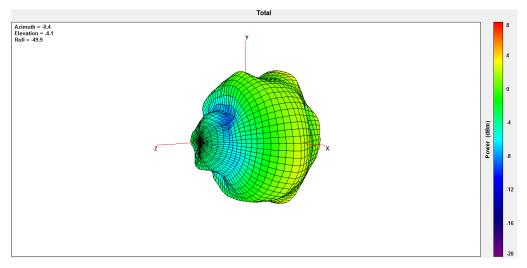
4900 MHz Pattern



5500 MHz Pattern

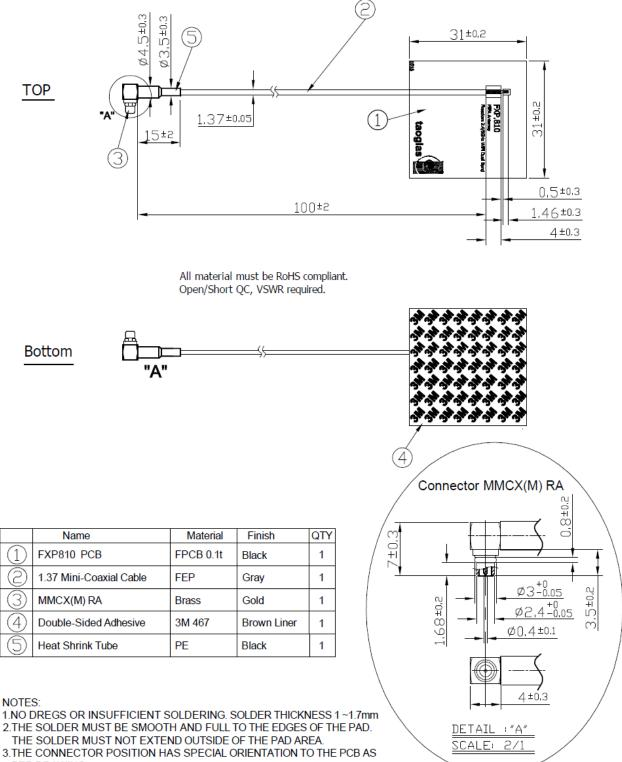


5900 MHz Pattern





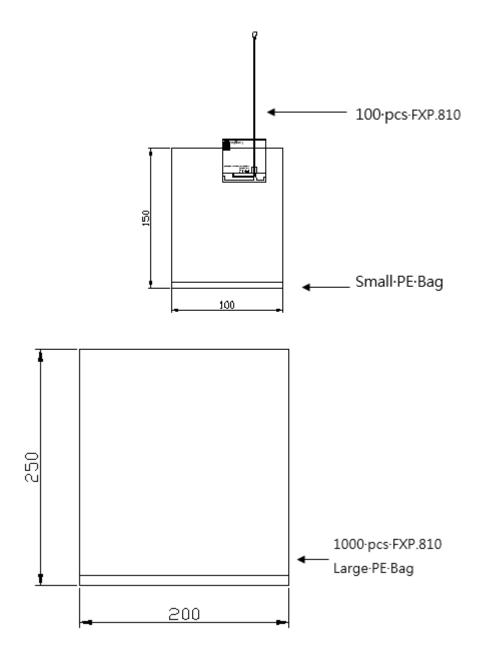
4. Mechanical Drawing.



PER DRAWING.



. 5. Packaging





Taoglas makes no warranties based on the accuracy or completeness of the contents of this document and reserves the right to make changes to specifications and product descriptions at any time without notice. Taoglas reserves all rights to this document and the information contained herein.

Reproduction, use or disclosure to third parties without express permission is strictly prohibited.

Copyright © Taoglas Ltd.