

Part No: G30.B.108111

Description

Olympian Direct Mount Ultra Wide-Band 4G/3G/2G LTE / Cellular / Wi-Fi Antenna For 2G/3G/4G Applications

(14)

(G))(G)

EI

Features:

698 to 960MHz, 2.4GHz and 1710 to 2700MHz Heavy duty screw mount UV and Features vandal resistant ABS housing and thread L-Shaped bracket IP67 compliant Standard is 1M RG-316 SMA(M) Cables and Connectors Customizable CE Certified RoHS & REACH Compliant



1.	Introduction	2
2.	Specification	3
3.	Antenna Characteristics	5
4.	Radiation Patterns	9
5.	Mechanical Drawing	26
6.	Packaging	27
7.	Installation Guide	28
	Changelog	30

Taoglas makes no warranties based on the accuracy or completeness of the contents of this document and reserves the right to make changes to specifications and product descriptions at any time without notice Taoglas reserves all rights to this document and the information contained herein Reproduction, use or disclosure to third parties without express permission is strictly prohibited





Introduction

1.





This G30.wm, wall mounted G30 Olympian antenna is a high performance screw mount wide-band cellular antenna with stainless steel L-bracket to allow it to be mounted on a wall or panel. Omni-directional high gain and high efficiency across all bands ensures constant reception and transmission. This is vital for today's high data bandwidth applications in video and mobile broadband.

Durable UV resistant ABS housing is resistant to vandalism and direct attack. At only 48mm in height it is small enough to mount unobtrusively in most locations. This antenna is mounted on metal and plastic structures and is locked from the inside of the structure by a nut. Adhesive foam at the base provides a watertight seal to the mounting structure. High quality waterproof and corrosion resistant Teflon jacket RG316 is used for the cable.

Two of these G30 separated at distance from each other are ideal for the latest LTE MIMO spatial diversity applications.

Customized cable length and connectors are available. Taoglas recommend a minimum cable length of 70mm when used on a ground plane to achieve an efficiency of greater than 40% in the 900MHz band and greater than 60% in the 1800MHz band. For longer cable lengths and if 700MHz band is required, it is necessary to use the MA740 Pantheon for 4G/3G/2G or the MA741 4G/3G/2G MIMO Pantheon.



Specification

2.

LTE Electrical									
Band	Frequency (MHz)	Measurement	Efficiency (%)	Average Gain (dB)	Peak Gain (dBi)	Impedance	Polarization	Radiation Pattern	Max. input power
5GNR/4G Band		Free Space	46.2	-3.36	3.38				
5,8,12,13,14,17,18, 20,26,27,28,29,71	617-960	Ground Plane	47.6	-3.22	4.54				
5GNR/4G	1427-1518	Free Space	31.9	-4.96	2.90				
Band 21,32,74,75, 14 76	1427-1516	Ground Plane	23.8	-6.24	0.92				
4G/3G Band 1,2,3,4,9,23,25,35, 39,66		Free Space	52.7	-2.78	6.21				
	1710-2200	Ground Plane	59.3	-2.27	4.39	50 Ω	Linear	Omni	2W
4G/3G	Pand 40 2300-2400	Free Space	52.3	-2.81	4.39				
Band 40		Ground Plane	52.0	-2.84	2.76				
Wi-Fi 2400	2400-2500	Free Space	50.2	-2.99	4.30				
		Ground Plane	48.6	-3.14	2.28				
4G/3G	2490-2690	Free Space	50.2	-2.99	3.29				
Band 7,38,41		Ground Plane	48.2	-3.17	1.92				

* The G30 antenna performance was measured with 30X30 cm metal ground plane.


Mechanical			
Dimensions (mm)	Height=48mm and Diameter=50mm		
Weight	66g		
Material	UV Resistant ABS		
Connector	SMA(M) Fully Customizable		
Cable	1m of RG316		
Base and Thread	Nickel plated steel		
Weather proof gasket	CR4305 foam with 3M9448B double-side adhesive		
Nut	M12		
Sealant	Rubber Stopper		

Environmental			
Temperature Range	-40ºC to +85ºC		
Protection	IP67		
Corrosion	5% NACI for 96hrs- Nickel plated steel base and thread		
Thermal Shock	100 cycles -40ºC to +85ºC		
Humidity	Non-condensing 65 C 95% RH		
Shock (Drop Test)	1m drop on concrete 6 axes		
Cable Pull	8Kgf		





		5G/4G Bands		
Band Number	5GNR / FI		NCDMA / HSPA / HSPA+ / TI	D-SCDMA
	Uplink	Downlink	Free Space	Ground Plane
B1	1920 to 1980	2110 to 2170	1	✓
B2	1850 to 1910	1930 to 1990	1	1
B3	1710 to 1785	1805 to 1880	1	1
B3 B4	1710 to 1755	2110 to 2155	1	1
			√	↓
B5	824 to 849	869 to 894		
B7	2500 to 2570	2620 to 2690	1	1
B8	880 to 915	925 to 960	v	√
B9*	17499 to 17849	18449 to 18799	✓	✓
B11	14279 to 14479	14759 to 14959	✓	✓
B12	699 to 716	729 to 746	1	✓
B13	777 to 787	746 to 756	✓	✓
B14	788 to 798	758 to 768	✓	✓
B17	704 to 716	734 to 746	1	1
B18	815 to 830	860 to 875	1	1
			√	1
B19	830 to 845	875 to 890		
B20	832 to 862	791 to 821	1	1
B21	14479 to 14629	14959 to 15109	✓	✓
B22*	3410 to 3490	3510 to 3590	✓	✓
B23*	2000 to 2020	2180 to 2200	✓	✓
B24	16265 to 16605	1525 to 1559	1	✓
B25	1850 to 1915	1930 to 1995	1	1
B25	814 to 849	859 to 894	√	↓
B27*	807 to 824	852 to 869	1	1
B28	703 to 748	758 to 803	1	√
B29	717 t	o 728	1	✓
B30	2305 to 2315	2350 to 2360	✓	1
B31	4525 to 4575	4625 to 4675	*	*
B32		o 1496	1	1
B34		o 2025	1	1
B35			↓ ↓	↓ ↓
		o 1910		
B36	1930 t		1	1
B37	1910 t	o 1930	1	1
B38	2570 t	o 2620	✓	✓
B39	1880 t	o 1920	✓	✓
B40	2300 t	o 2400	✓	✓
B41	2496 t	o 2690	✓	✓
B42	3400 t	o 3600	1	✓
B43		o 3800	1	1
B45		o 1467	1	✓
				* ✓
B46		o 5925	1	
B47		o 5925	1	1
B48	3550 t	o 3700	✓	✓
B49	3550 t	o 3700	✓	✓
B50	1432 t	o 1517	1	1
B51	1427 t	o 1432	✓	✓
B52		o 3400	✓	✓
B53		to 2495	1	1
B65	1920 to 2010	2110 to 2200	1	√
	1710 to 1780		✓ ✓	√
B66		2110 to 2200		
B68	698 to 728	753 to 783	1	1
B69	2570 t		1	1
B70	1695 to 1710	1995 to 2020	1	√
B71	663 to 698	617 to 652	√	✓
B72	451 to 456	461 to 466	×	*
B73	450 to 455	460 to 465	*	*
B74	1427 to 1470	1475 to 1518	1	1
B75		0 1517	1	1
			↓	✓
B76		o 1432		
B77		o 4200	1	1
B78		o 3800	v	√
B79	4400 t	o 5000	√	✓
B85	698 to 716	728 to 746	✓	✓
B87	410 to 415	420 to 425	*	*
B88	412 to 417	422 to 427	*	*
		-		



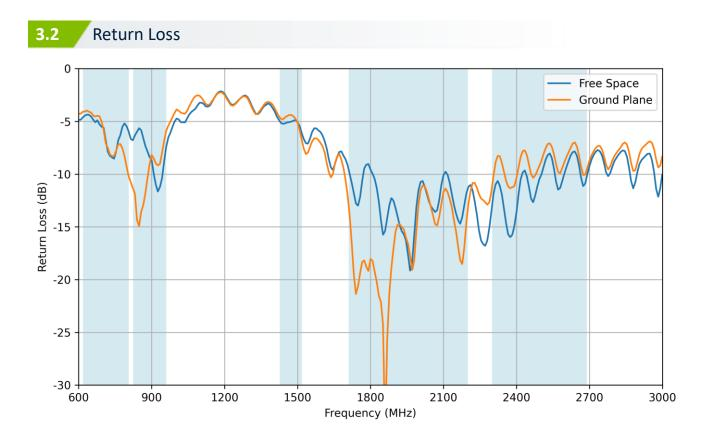


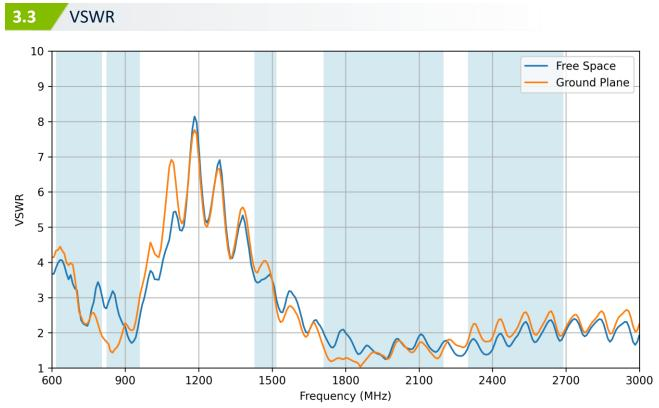










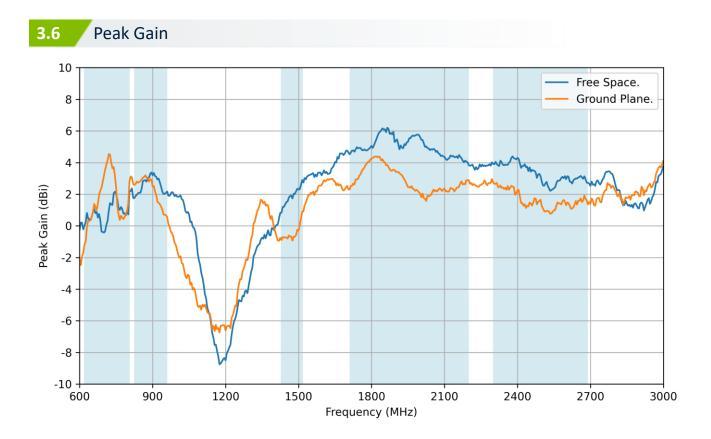










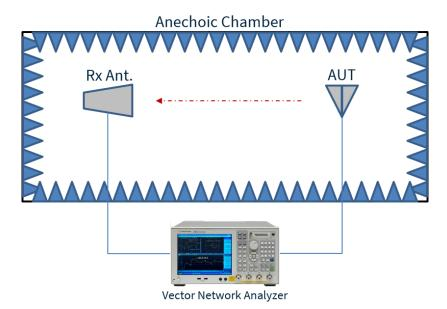










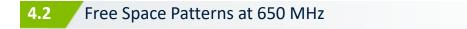
4.

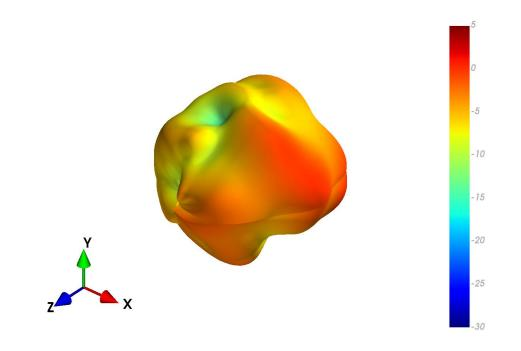


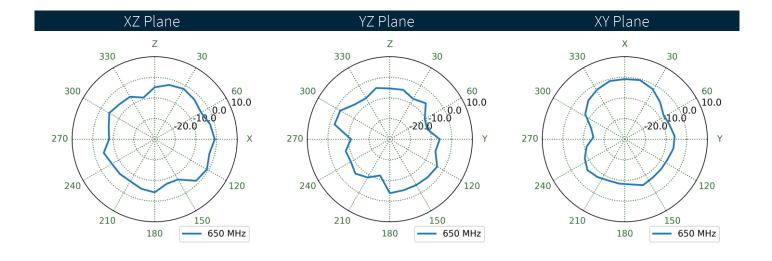






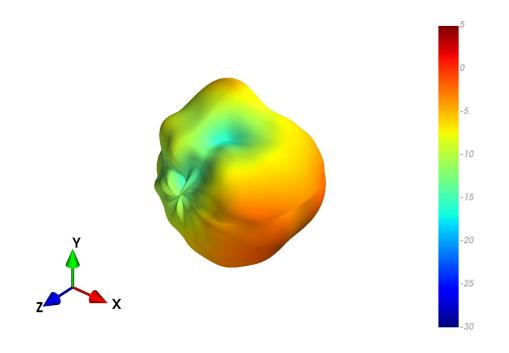


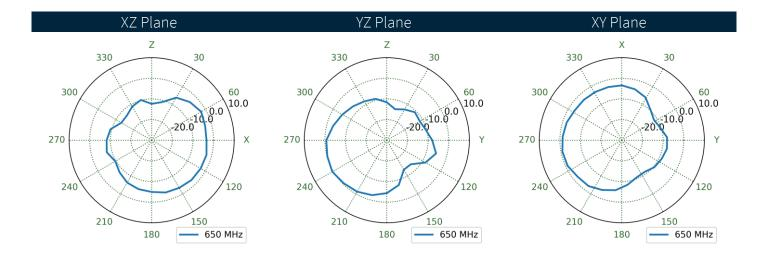




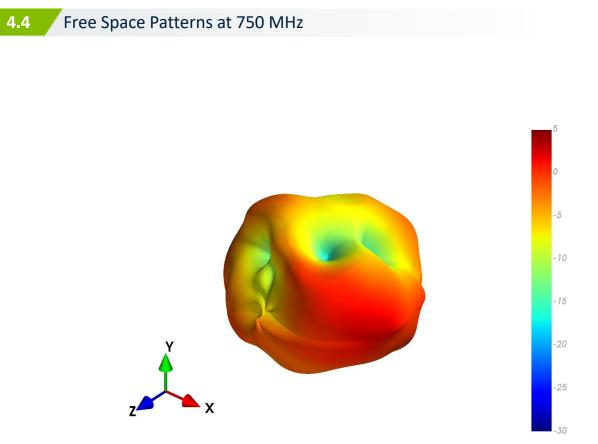


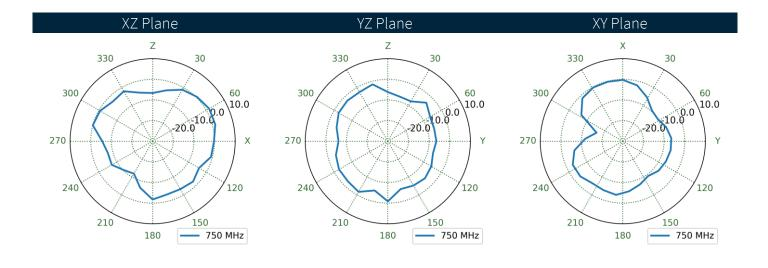






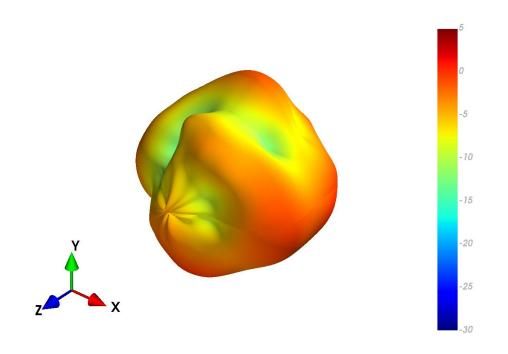


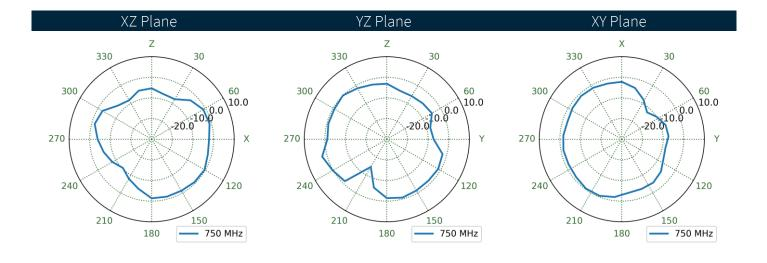




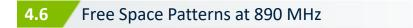


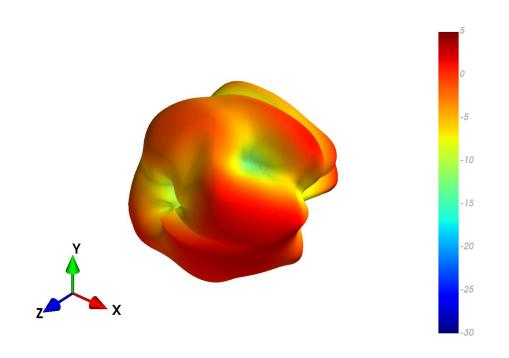


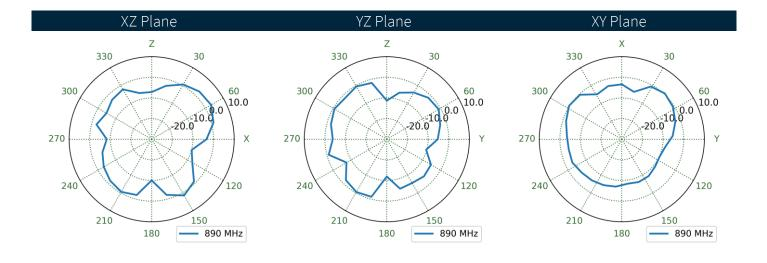






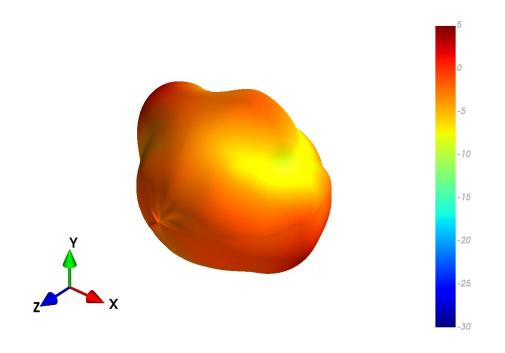


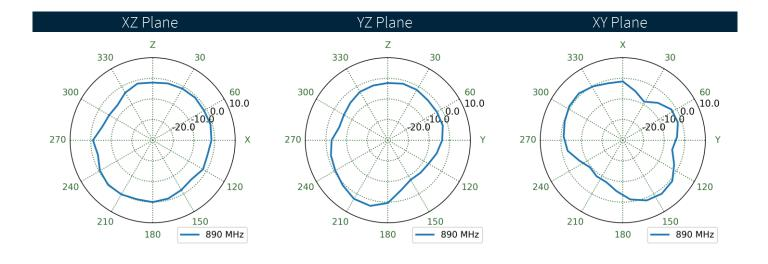




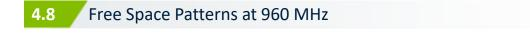


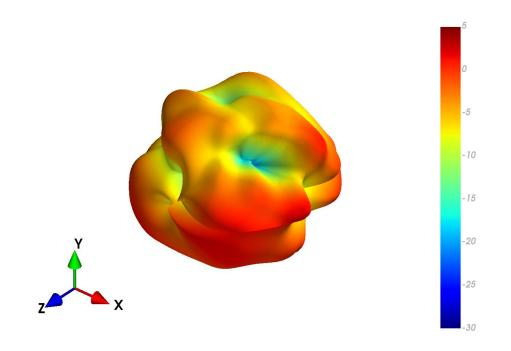


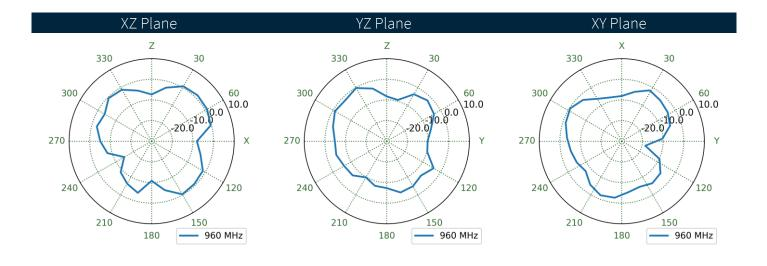






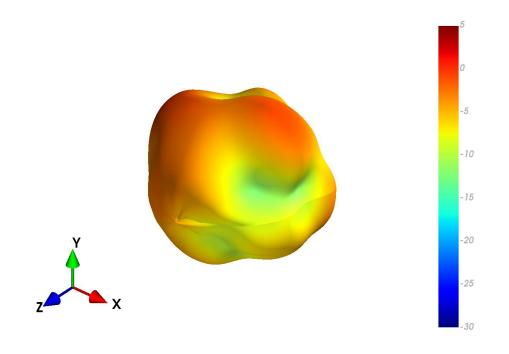


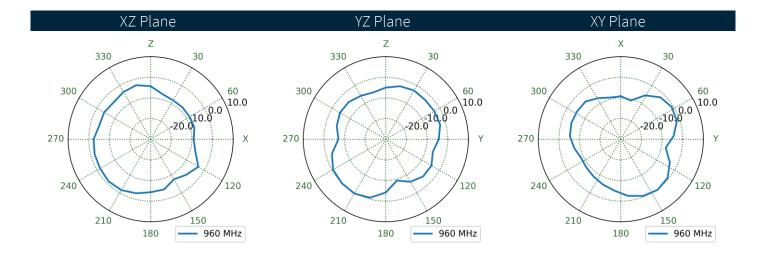




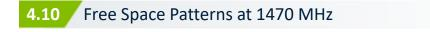


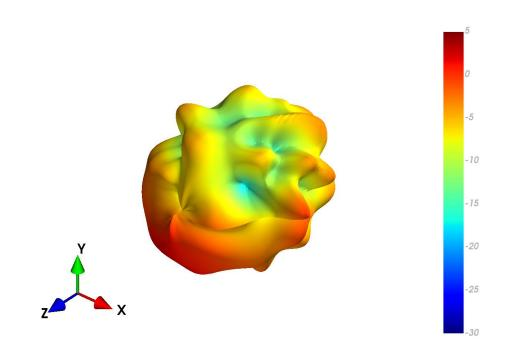


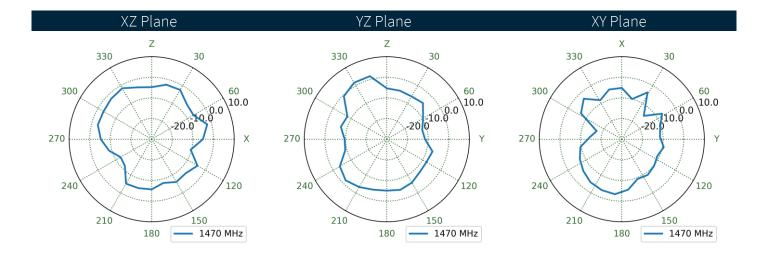






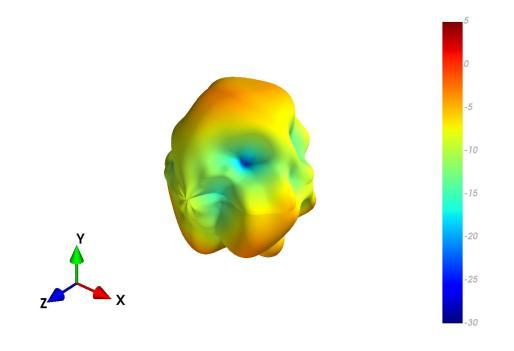


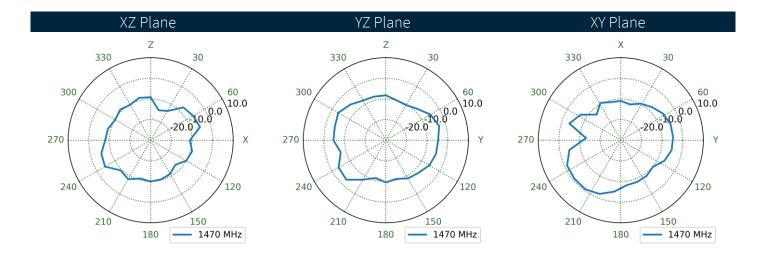






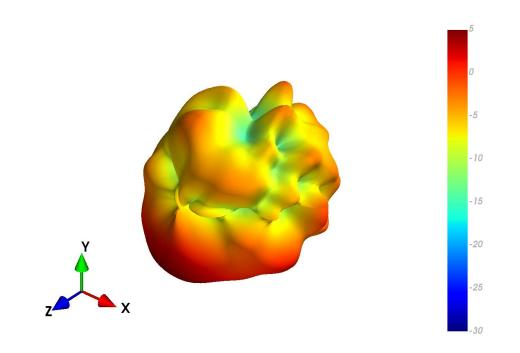


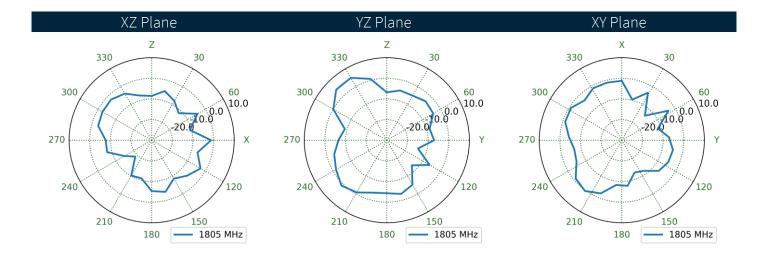






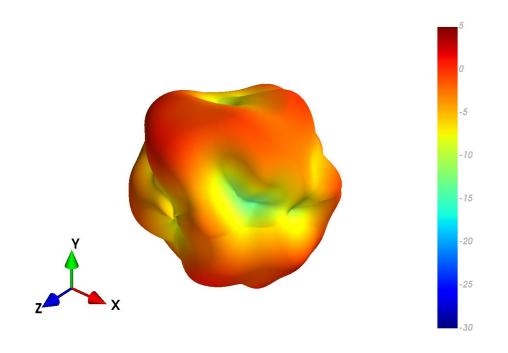


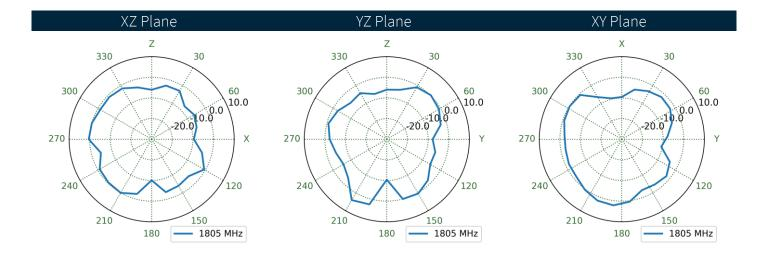






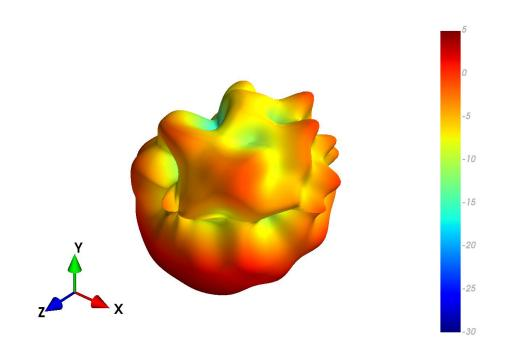


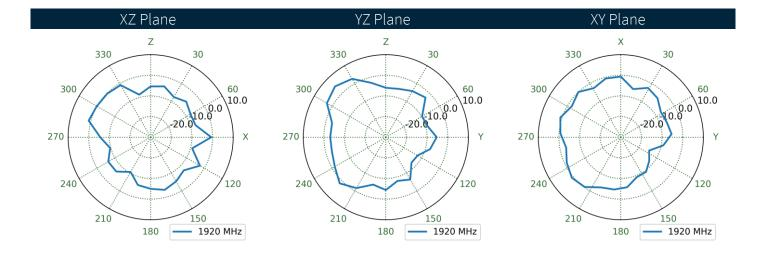






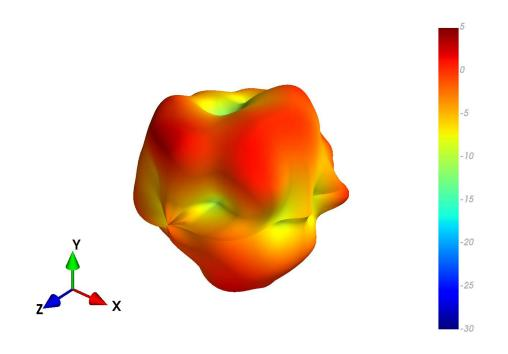


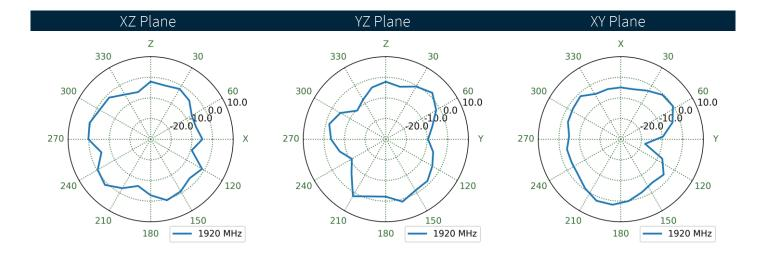






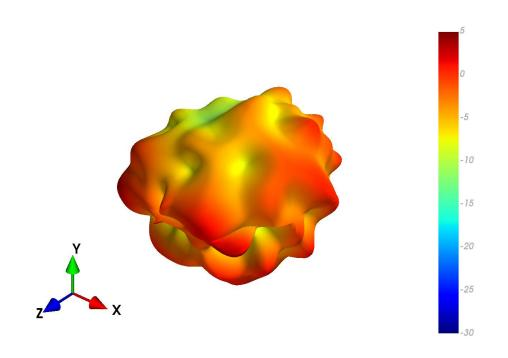


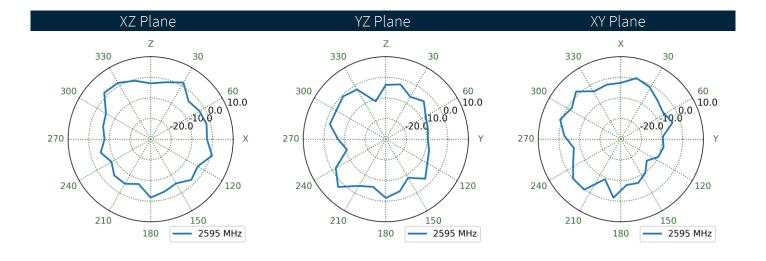






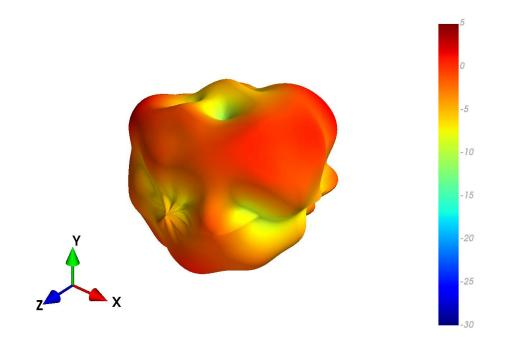


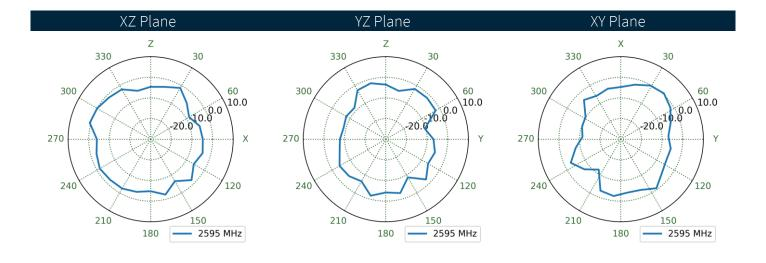








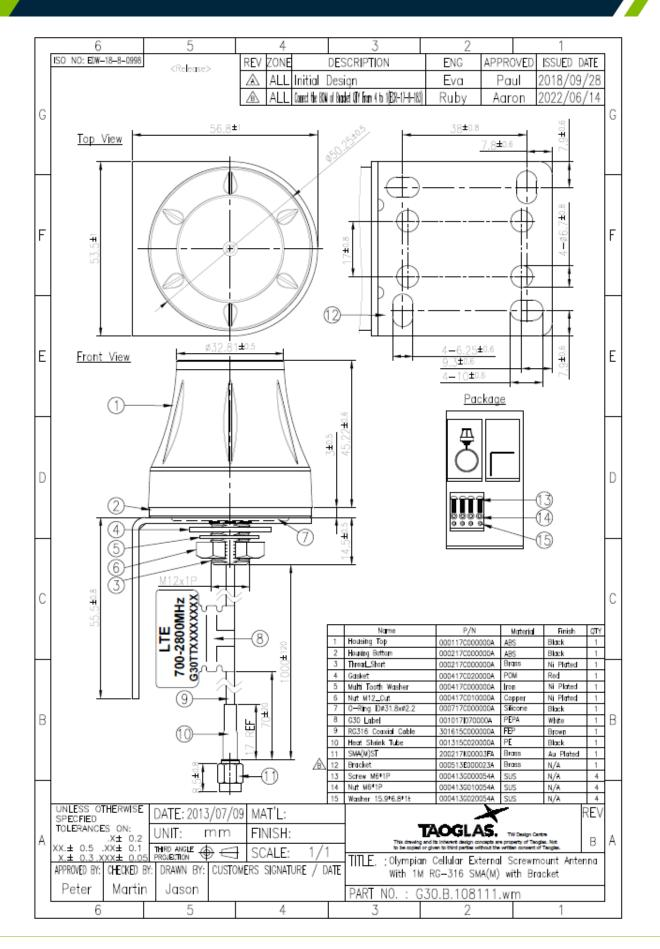






Mechanical Drawing

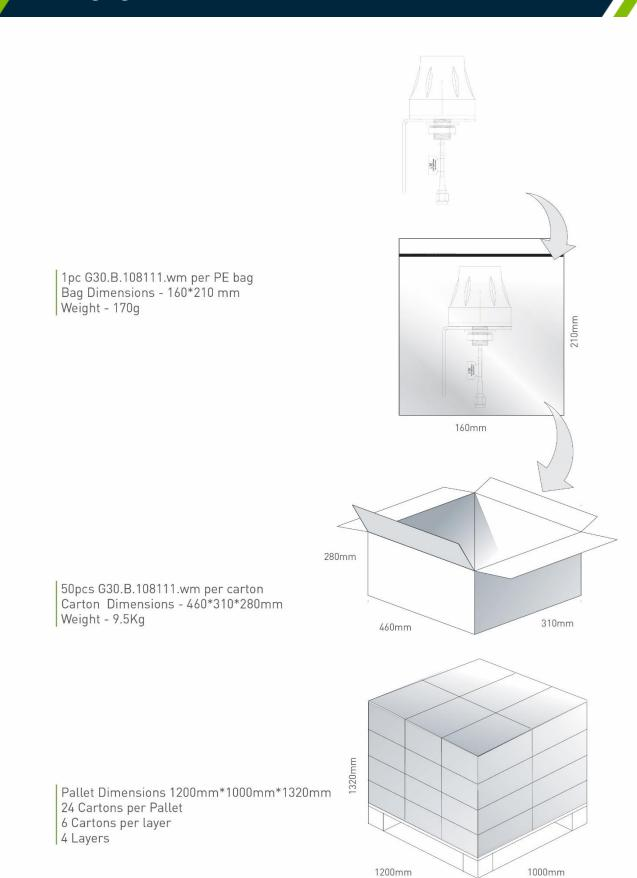
5.





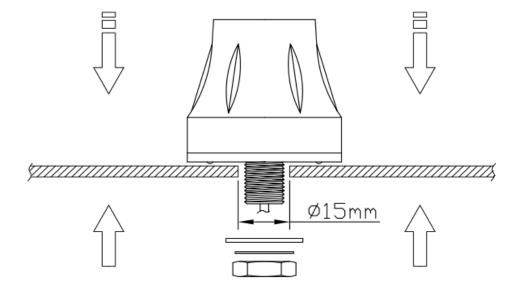
Packaging

6.





7.



Recommended torque for mounting: 5-7Nm (Torque value obtained with antenna mounted on 1mm thick SUS-316 bracket)



Changelog for the datasheet			
SPE-14-8-102 - G30.B.108111wm			
Revision: F (Current	Version)		
Date:	2023-03-09		
Changes:	Full datasheet update.		
Changes Made by:	Gary West		

Previous Revisions

Revision: E	
Date:	2018-03-14
Changes:	Drawing updated
Changes Made by:	Jack Conroy

Revision: D		
Date:	2017-04-04	
Changes:	Added LTE band Table	
Changes Made by:	Peter Monahan	

Revision: C			
Date:	2015-02-05		
Changes:	Removed ref to TL.01		

Changes Made by: Aine Doyle

Revision: B		
Date:	2015-09-29	
Changes:	amended part #	
Changes Made by:	Aine Doyle	

Revision: A (Original First Release)		
Date:	2014-09-14	
Notes:		
Author:	Unknown	





www.taoglas.com