

78 mm Miniature Speaker – 4 Ohm – IP67

Part No: SPKM.78.4.B

Description:

78mm Miniature Speaker - 4 Ohm 5W RMS – IP67 Compact design for integration in a wide range of products

Features:

4 Ohm Impedance Rated Input Power 5W RMS Max Input Power 8W peak High Sensitivity Dimensions: Ø78 x 27.5mm Connector: Wire Lead RoHS & Reach Compliant

www.taoglas.com



1.	Introduction	3
2.	Specifications	4
3.	Speaker Measurement Conditions	6
4.	Speaker Characteristics	7
5.	Mechanical Drawing	8
6.	Packaging	9
	Changelog	10

Taoglas makes no warranties based on the accuracy or completeness of the contents of this document and reserves the right to make changes to specifications and product descriptions at any time without notice. Taoglas reserves all rights to this document and the information contained herein. Reproduction, use or disclosure to third parties without express permission is strictly prohibited.

Copyright © Taoglas Ltd.





1. Introduction



Featuring a compact design, enabling ease of integration in a wide range of electronics products, including IoT devices, with high levels of long-term reliability and best in class performance Taoglas products are known for.

Our 78 mm Miniature Speake has an IP67 rating, offers 100 Hz - 10 kHz frequency response, 98 dB sensitivity, 4 Ohm impedance, 5W RMS and 8W Peak power handling Proven performance in demanding applications where accurate reproduction of voice communications is required. Taoglas added speakers to our product portfolio to provide both reliable connectivity and high-quality audio solutions from one trusted company.

Please contact your regional Taoglas customer support team for more information or installation guidelines.



2.

Specifications

Electroacoustic				
Sound Pressure Level	98 dB SPL (±3dB) @ 1000Hz (0 dB SPL = 20 μ Pa) Measuring Condition: 0.5W (Sine wave) @ 0.1 m with baffle			
Impedance	$4~\Omega$ (±15%) @ 1 kHz with 1 V input signal and without baffle in place			
Frequency Response	100 Hz – 10 kHz			
Resonant Frequency	500 Hz (±15 %) Typical frequency @ 1 V			
Nominal Input Power	5 Watts			
Maximum Input Power	8 Watts			
Distortion	Less than 5% @ 1KHz, with input levels up to 2 V RMS			
	Mechanical			
Height	27.5 mm			
Diameter	78 mm			
Weight	0.30 Kg			
Connector	Wire leads - AWG#32 (UL1571)			
Material	PEI diaphragm with Neodymium Magnet, (without enclosure)			
Environmental				
Temperature Range	-10°C to 65°C			
Humidity	Non-condensing up to 95% Relative Humidity @ up to 65°C			



Reliability Testing			
High Temperature Test	High Temp	+80°C (±2°C)	
night temperature test	Duration	96 Hours	
Low Temperature Test	Low Temp	-40°C (±2°C)	
Low remperature rest	Duration	96 Hours	
	High Temp	+65°C (±2°C)	
	Low Temp	-10°C (±2°C)	
Heat Shock Test	Changeover time	<30 Seconds	
	Duration	1 Hour	
	Cycle	100 cycles	
	Temp	+45°C (±2°C)	
Humidity Test	Relative humidity	90 - 95 %	
	Duration	96 Hours	
	Temp	-10°C to +65°C	
Temperature Cycle Test	Duration	24 minutes	
	Temperature gradient	1°C to 3°C / minute	
	Cycle	25 cycles	
	Mounted with dummy set mass	100 g	
Drop Test	Height	1 m	
	Cycle	6 cycles	
Load Test	White noise (EIA filter) for 96 hours @ 0.8 W (2.53 V	') input power	
Ludu Test	White noise (EIA filter) for 1 minute @ 1.0 W (2.83 V) input power		

* SPL (Sound Pressure Level) as specified did not deviate more than ±3 dB from initial value, with no significant damage after testing.

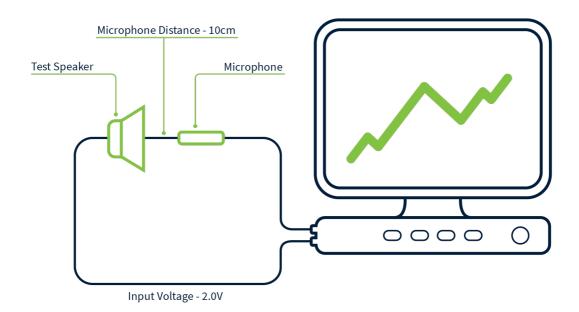


3. Speaker Mesurement Conditions

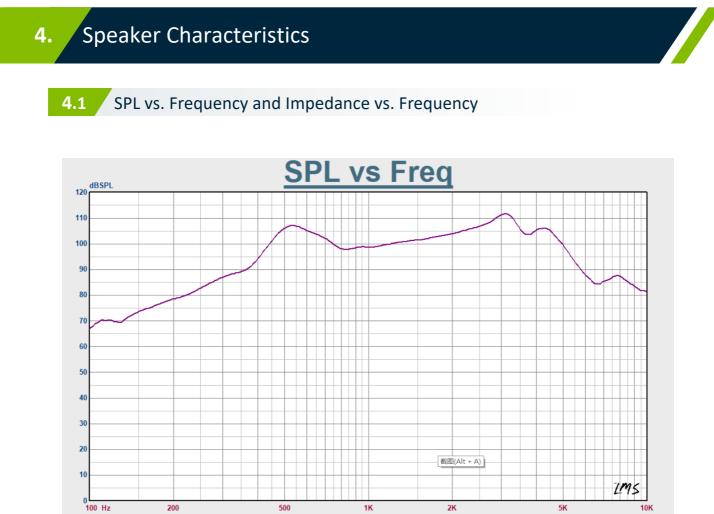


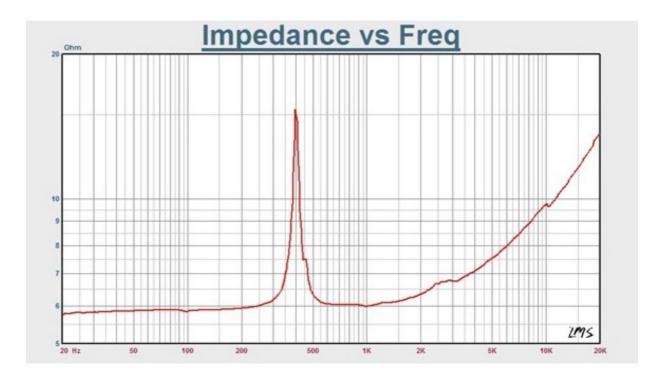
Standard Test Fixture Conditions		
Input Power	0.5 Watts (2 V)	
Mode	TSR	
Potentiometer Range	50 dB	
Sweep Time	0.5 seconds	

3.2 Measurement Fixture Diagram

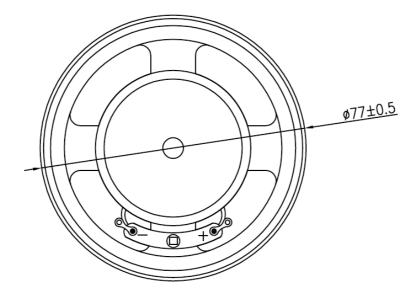


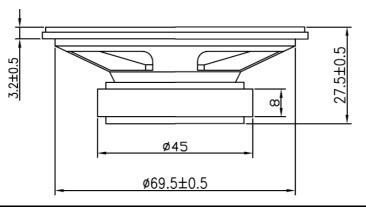












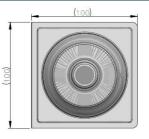
ITEM	DESCRIPTIONS	SPEC.	QTY	REMARK
1	Frame	78 mm	1	Fe
2	Voice coil	4Ω	1	Copper
3	Magnet	Ø45×8 mm	1	(Nd-Fe-B)
4	Diaphragm	34. 8×75μ	1	PET
5	Lead wire		2	



6.

Packaging

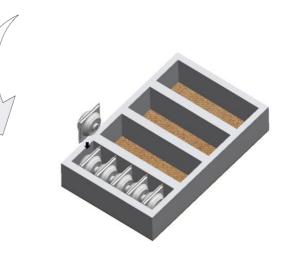
1 pcs SPKM.78.4.B per Blister Dimensions – 100 x 100 x 28.3mm



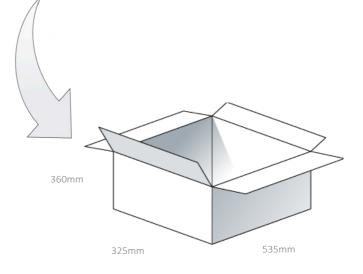




40pcs SPKM.78.4.B per EPE Tray



120 pcs SPKM.78.4.B per Carton Dimensions – 535 x 325 x 360mm





Changelog for the datasheet			
SPE-23-8-088 – SPKM.78.4.A			
Revision: D			
Date:	11-04-2023		
Changes:	Initial Release		
Changes Made by:	Carlos Gomes		

Previous Revisions





www.taoglas.com

© Taoglas