



410-430MHz UHF Terminal Mount Antenna

Part No: TI.33.A111

Description

410-430MHz SMA Male Straight Terminal Mount Antenna

Features:

410-430MHz Band Operation IP67 Waterproof Rated Low-profile Terminal Antenna SMA(M) Straight Connector Dimensions: Ø8.5mm x 50.8mm RoHS & Reach Compliant



1.	Introduction	2
2.	Specification	3
3.	Antenna Characteristics	4
4.	Radiation Patterns	8
5.	Mechanical Drawing	15
6.	Packaging	16
	Changelog	13

Taoglas makes no warranties based on the accuracy or completeness of the contents of this document and reserves the right to make changes to specifications and product descriptions at any time without notice. Taoglas reserves all rights to this document and the information contained herein. Reproduction, use or disclosure to third parties without express permission is strictly prohibited.











1. Introduction



The TI.33 is one of a range of super small form factor, lightweight, IP67 rated terminal mount antennas from Taoglas. It is ideal for wireless applications operating on ISM or LoRa bands covering 410-430MHz. Its robust enclosure is engineered to perform in the most challenging of external environments when connecting IoT devices to smart grid and smart monitoring applications.

With its IP67 rating, the TI.33 can withstand dust, dirt, and even complete submersion in water, making it the perfect choice for any IoT application that demands both reliable connectivity and extreme durability. Whether you're connecting sensors for remote agricultural, monitoring equipment in industrial settings, or building the infrastructure for smart cities, the TI.33 is a great solution.

If you are looking for an antenna that's small, tough, and versatile, look no further than the TI.33. Contact your regional Taoglas Customer Services Team for more information or to discuss your project.



2. Specification

LTE Electrical								
Bar	nd	Efficiency (%)	Average Gain (dB)	Peak Gain (dBi)	Impedance	Polarization	Radiation Pattern	Max. Input Power
UHF	On 15x9cm Ground plane (Long side)	21.8	-6.61	1.22				
410-430MHz	On 15x9cm Ground plane (Short side)	31.8	-4.97	2.78	50 Ω	Linear	Omni	10W

5G/4G Bands				
Band Number	5GNR / FR1 / LTE / LTE-Advanced / WCDMA / HSPA / HSPA+ / TD-SCDMA			
	Uplink	Downlink	ON 15x9cm Ground Plane	ON 9x15cm Ground Plane
UHF	410 to 430		✓	✓


Mechanical		
Dimensions	Ø8.5mm x 50.8mm	
Weight	6.9g	
Material	TPEE	
Connector	SMA(M)	

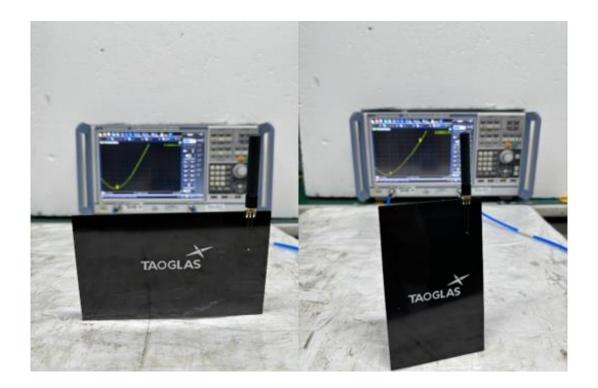
Environmental		
Operating Temperature	-40°C ~ +85°C	
Waterproof Rating	IP67	



3. Antenna Characteristics

3.1 Test Setup



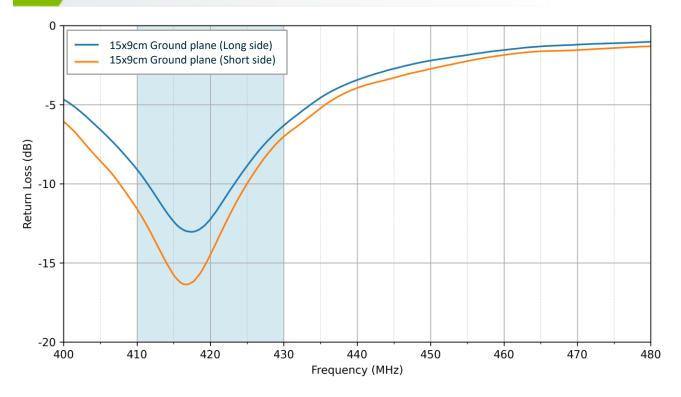


On 15x9cm Ground plane (Long side)

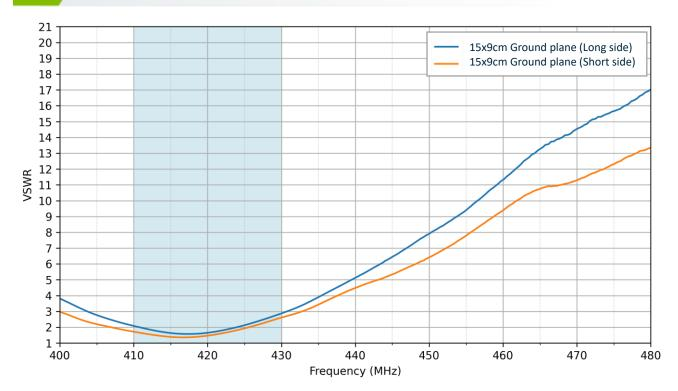
On 15x9cm Ground plane (Short side)



3.2 Return Loss

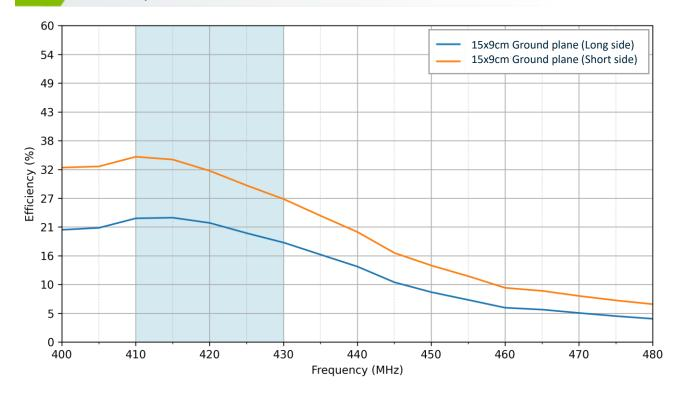


3.3 VSWR

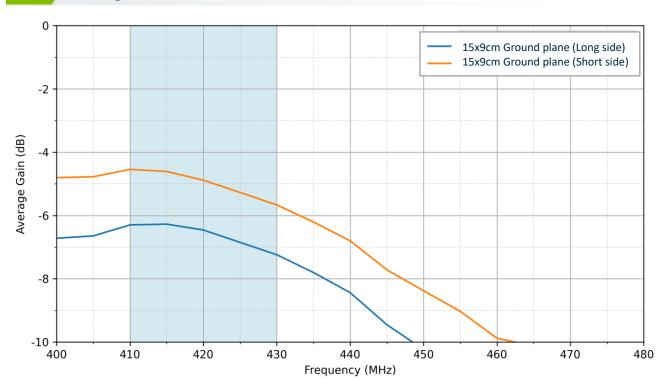




3.4 Efficiency



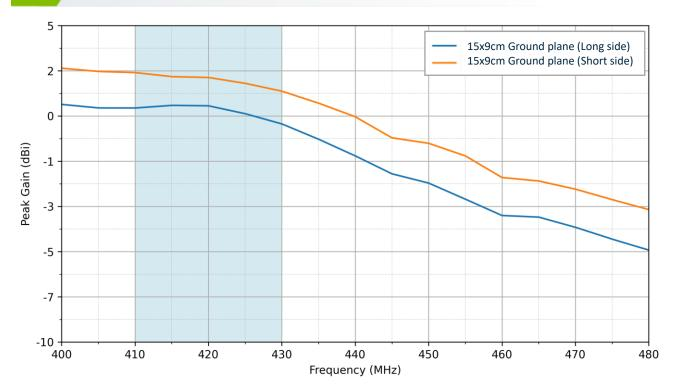
3.5 Average Gain



6




3.6 Peak Gain






4. Radiation Patterns

4.1 Test Setup



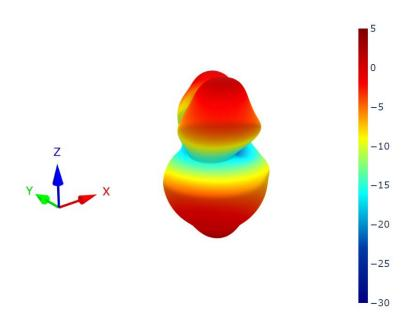


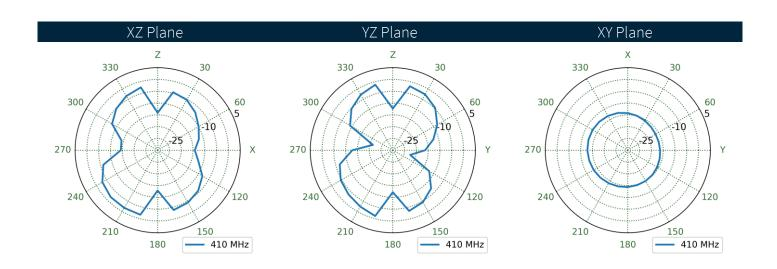
On 15x9cm Ground plane (Long side)

On 15x9cm Ground plane (Short side)



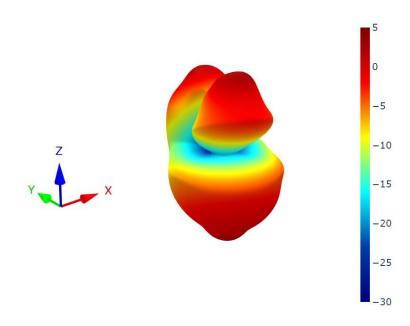
4.2 TI.33.A111 - Patterns at 410 MHz on 15x9cm ground plane (Long side)

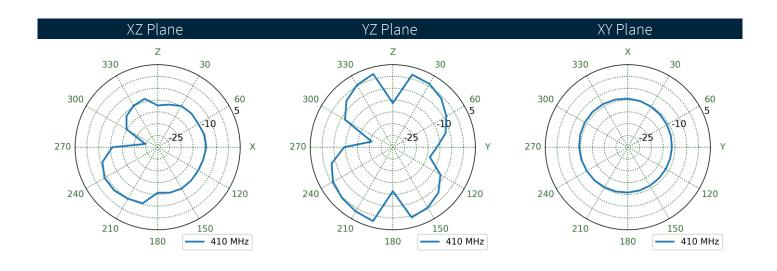






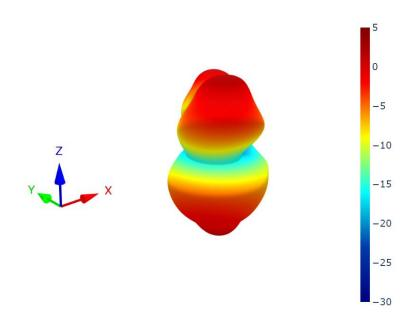
4.3 TI.33.A111- Patterns at 410 MHz on 15x9cm ground plane (Short side)

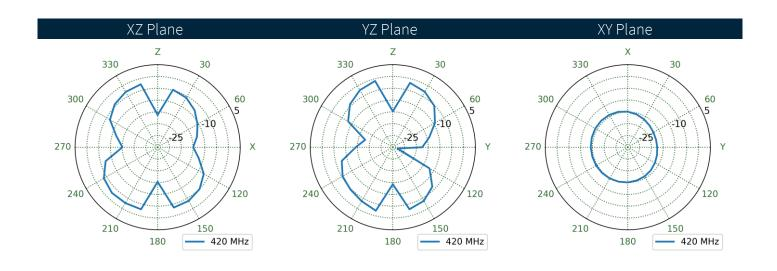






4.4 TI.33.A111- Patterns at 420 MHz on 15x9cm ground plane (Long side)

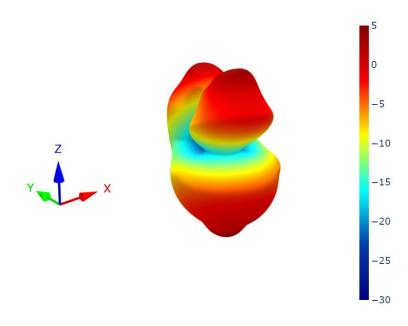


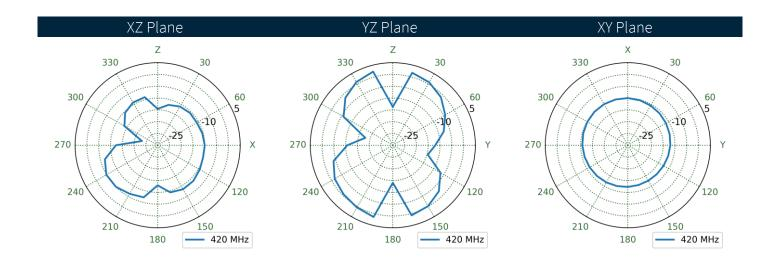


11



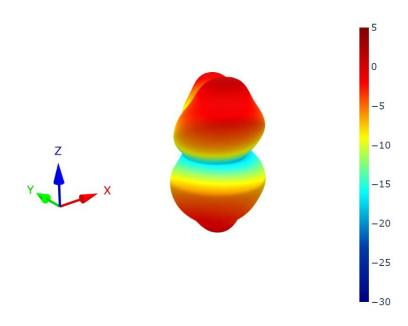
4.5 TI.33.A111- Patterns at 420 MHz on 15x9cm ground plane (Short side)

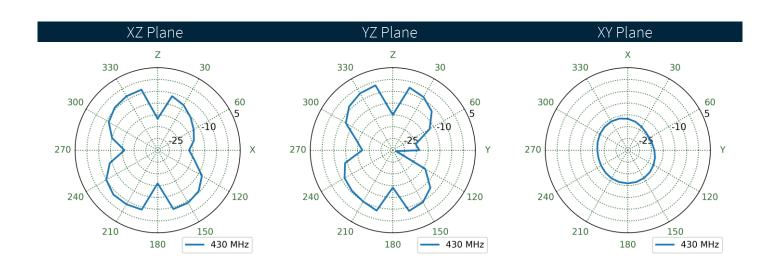






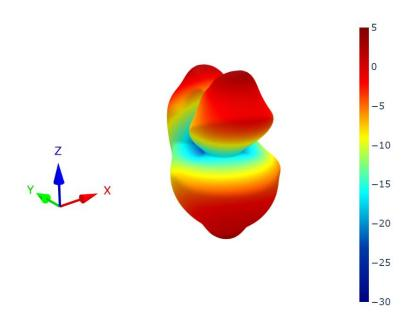
4.6 TI.33.A111- Patterns at 430 MHz on 15x9cm ground plane (Long side)

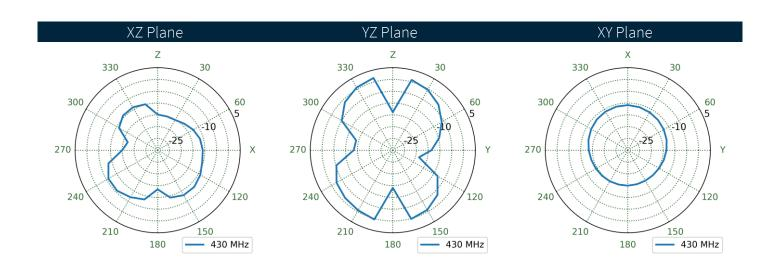






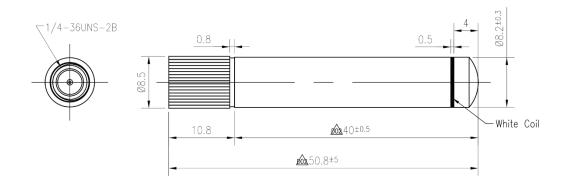
4.7 TI.33.A111- Patterns at 430 MHz on 15x9cm ground plane (Short side)







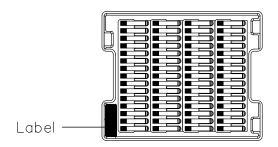
5. Mechanical Drawing





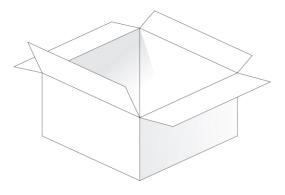
Packaging

60pcs Tl.33.A111 per Tray Weight: 0.5Kg



1200pcs per Carton Dimensions: 328x296x282mm

Weight: 10Kg





Changelog for the datasheet

SPE-24-8-026- TI.33.A111			
Revision: A (First Re	lease)		
Date:	2024-02-12		
Notes:	Initial Release		
Author:	Cesar Sousa		

Previous Revisions





www.taoglas.com

