



RJ45 ICM 1G Base-T USB Combo

Part No: TMJU5943-7B50NL

Description:

RJ45 connector with integrated magnetics 1G Base-T USB Combo Single Port Tab-UP with right angle THT mount and LEDs

Features:

1*RJ+2*USB 3Wire+XFMR Current drive Shielded EMI Fi Industrial grade

Datasheet

www.taoglas.com



0.	Changelog	8
5.	Packaging	7
4.	Electrical	6
3.	Mechanical	5
2.	Specifications	4
1.	Introduction	3

Taoglas makes no warranties based on the accuracy or completeness of the contents of this document and reserves the right to make changes to specifications and product descriptions at any time without notice. Taoglas reserves all rights to this document and the information contained herein. Reproduction, use or disclosure to third parties without express permission is strictly prohibited.





Introduction

1.



The Taoglas TMJU5943-7B50NL is a 1G Base-T USB Combo/Dual USB, tab-UP RJ45 Integrated Connector with a shielded design. It features a widely recognized footprint and a compatible package that aligns with industry standards for RJ45 Integrated Connectors, making it popular among users.

Typical Applications Include:

- Industrial Automation
- Hubs
- Routers
- Switches
- Wireless Access Points

Taoglas Magnetics offer an extensive product line of RJ45 Integrated Connectors designed for commercial and industrial grade applications, supporting 10/100 Base-T (Atmos100 Series) and 1G Base-T (Atmos1000 series). These surface mount or through-hole components provide reliable performance and maintain signal integrity that meets IEEE 802.3 standards, and they are UL certified. The Power over Ethernet options are also available including PoE, PoE+ and PoE++.

The majority of Taoglas RJ45 ICMs are manufactured with fully automated winding, assembly & testing to ensure consistent performance, quality and reliability while ensuring cost competitiveness for its customers. These products are fully compliant with the REACH and RoHS directive, and compatible with all major PHY vendors.

For customized products or support with integration, contact your regional Taoglas customer support team for further information.



2. Specifications

Elec	trical Performance @25°C	
OCL	350uH Min @100KHz,0.1V,8mA DC BIAS	
Turns Ratio (±3%)	1CT:1CT	
DCR	1.2Ω MAX	
Insertion Loss	-1.0dB MAX @1-100MHz	
Return Loss	18dB MIN @1-30MHz	
	-16dB MIN @30-60MHz	
	-12dB MIN @60-100MHz	
Crosstalk	-35dB MIN @1-100MHz	
Common Mode Rejection	-30dB MIN @1-100MHz	
Isolation PHY SIDE To Line SIDE	1500Vrms	

Environmental Specification

Operating Temperature

-40°C TO +85°C

Material Specifications		
Housing	Thermoplastic PBT+30%G.F UL94V-0	
Contact	Phosphor Bronze C5210R-EH Thickness=0.35mm	
Pins	Brass C2680R-H Thickness=0.35mm	
Shield	SUS 201-1/2H Thickness=0.2mm	
Contact plating	Gold 15 micro-inches min. in contact area	
Wave solder tip temperature	250°C Max, 5 Sec	

Compliance
UL recognized - FILE NO. E528697
IEEE 802.3
RoHS Compliant

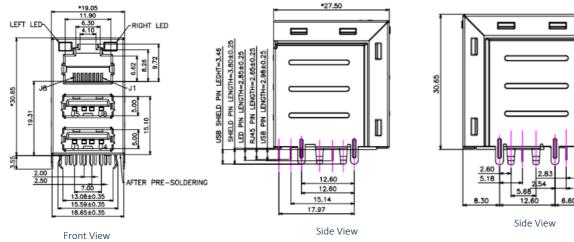
	Storage requirements
Humidity	MSL - 1
Storage Temperature	-40°C TO +85°C



Mechanical

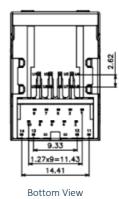
3.1

Mechanical Drawings



۵		
		2.83
8.3	0 5.6	6.60

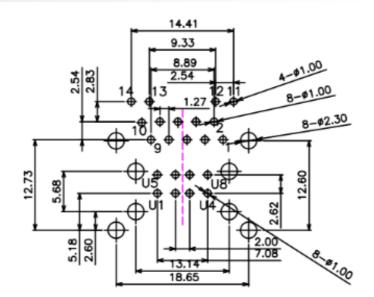
Mechanical Specifications		
Height	30.65 mm	
Width	19.05 mm	
Depth	27.50 mm	
Weight	18.5 g	
Mounting Style	Through Hole (THT)	
Mounting Angle	Right Angle	





Dimensions are in millimeters with the following tolerances: $X.XX = \pm 0.25$

PCB Layout 3.2




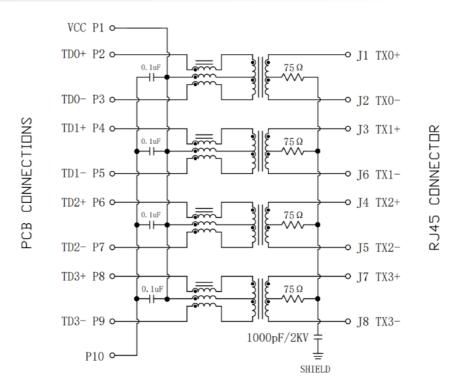
Suggested PCB Layout (Top View) Dimensions are in millimeters with the following tolerances: X.XX = ± 0.10

3.



Electrical

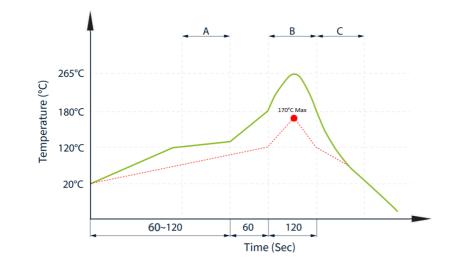




Standard LED Wavelength (nm) V _F (I _F =20mA) I _R (V _R =5v) Green 565 1.8~2.6v 10 μA Max Vellow 585 1.8~2.6v 10 μA Max		LED Electrica	Specification	
	Standard LED	Wavelength (nm)	V _F (I _F =20mA)	I _R (V _R =5v)
Yellow 585 1.8~2.6v 10.04 Max	Green	565	1.8~2.6v	10 µA Max
1.0 2.0V 10 µ.(Max	Yellow	585	1.8~2.6v	10 µA Max







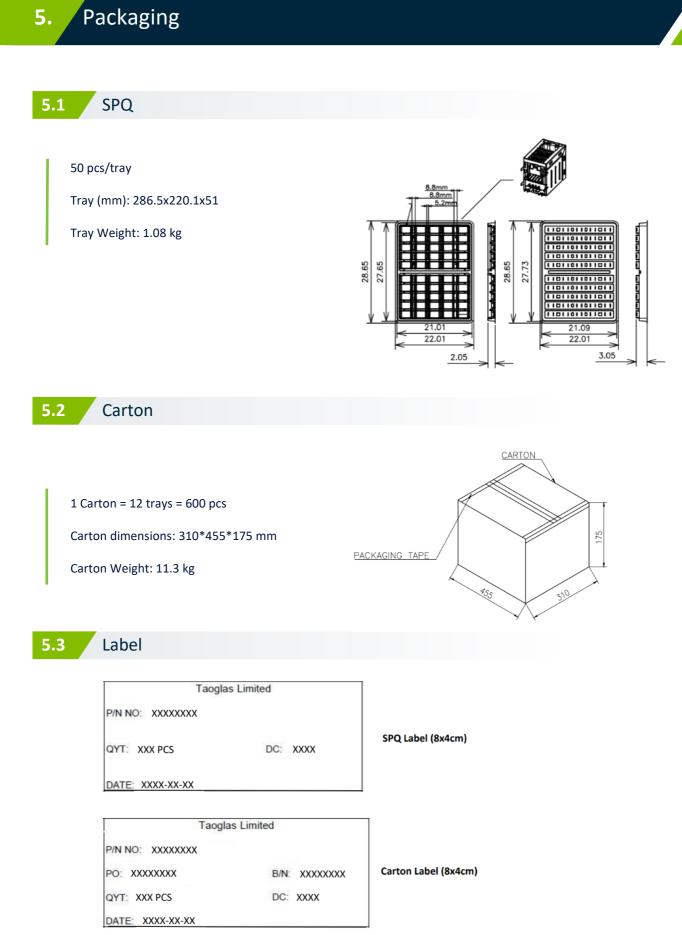
- Pin Temperature Component Temperature A. Preheating B. Soldering C. Gradual Cooling

Suggested Wave Solder Curve

- 1. Tip temperature time: 3±1sec 2. Tip temperature time: 3±1sec
- The melting point of Sn99.3/Cu0.7

4.1







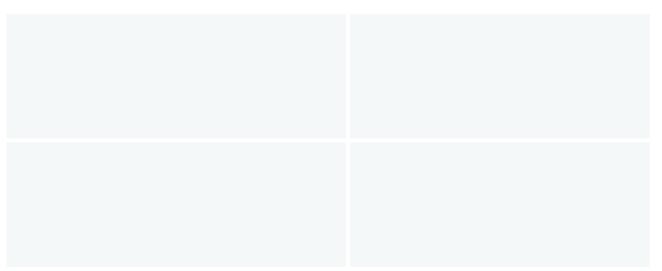
Changelog

Changelog for the datasheet

SPE-23-8-355 – TMJU5943-7B50NL

Revision: A (Original First Release)		
Date:	2024-01-01	
Notes:		
Author:	Javier Vasena	

Previous Revisions







www.taoglas.com